

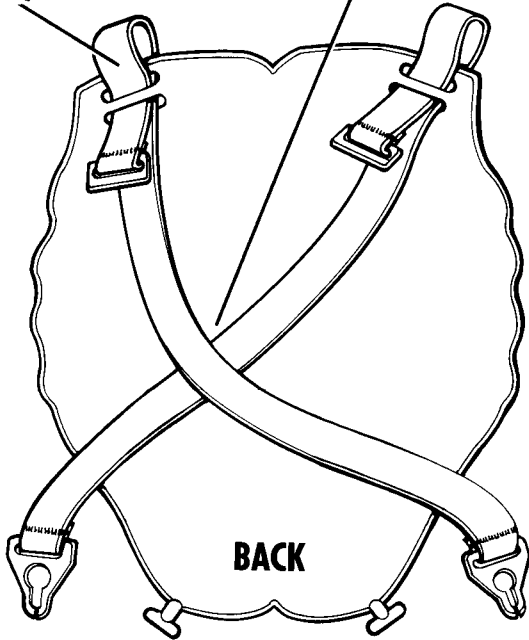
BATMAN® ARMOR SET INSTRUCTIONS

63900

1. CHEST PLATE


Attach adjustable strap as shown.

Straps cross in back and attach in front.



Apply large label to front of chest plate.

Strap goes around waist and attaches to the front. Slide buckle to adjust. Strap attaches in front.




CAUTION—FOR PLAY ONLY:
Chest plate is not protective.

2. CAPE

Fastener holds cape around neck.

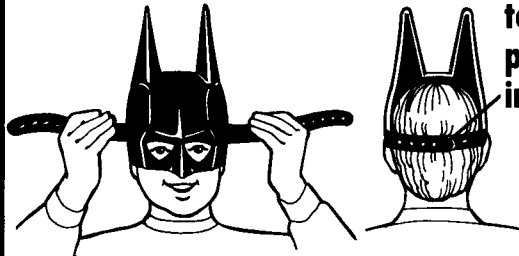
Wrist band



CAUTION—FOR PLAY ONLY:
Cape does not enable user to fly.

3. MASK

Adjust straps to fit by putting pegs into holes.




CAUTION—FOR PLAY ONLY.
Mask is not protective.

4. CUFFS

Apply small labels

Rotate top section up to open

Rotate top section down to close around wrist



7241011000