minutes



AGES 8+

65595/65506 Asst.

Visit www.easybake.com

for great recipes, fun party ideas, contests and events!

Sugar Cookie & Chocolate Cookie Mixes

Thank you for choosing this special EASY-BAKE mix set! Follow all instructions carefully to ensure that you have fun and get the best results!

Parents Please Note:

Wash all parts by hand thoroughly before use. Do not wash in dishwasher.

Mixes can also be used in your kitchen oven (bake at 375°).

This set includes:

- 2 sugar cookie mix
- · 2 chocolate cookie mix
- 1 heart-shaped cookie
- cutter

You will also need:

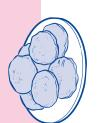
mixing bowls

- EASY-BAKE baking pan
- teaspoon
- flour
- nonstick cooking spray

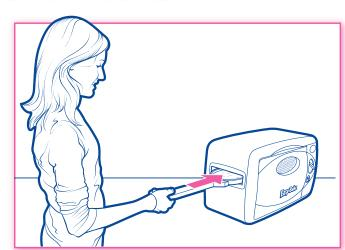
Food items manufactured for Hasbro, Inc. © 2004 Hasbro. All Rights Reserved. P/N 6296710200

Product and colors may vary. Cooking times may vary.

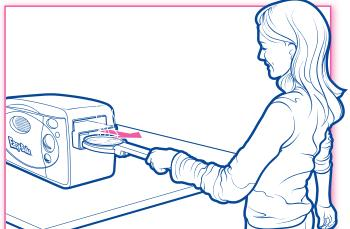




Oven Basics



- 1) Preheat oven for 15 minutes.
- 2) Place baking pan in baking slot, then use pusher end of your pan tool to push pan into oven.
- 3) Make sure both metal doors are closed.
- 4) When baking time is done, use pusher end of pan tool to push through to cooling chamber. PAN IS HOT! Cool for ten minutes.



- 5) Using holder end of pan tool, remove pan.
- 6) Unplug oven when finished baking. Wait for oven to cool, then wipe it down.

