Cinnamon Rolls (cont.)	 Follow Oven Basics. Pour contents of creamy frosting mix packet into mixing bowl. Add 1 teaspoon of warm water, and stir thoroughly until smooth. (For thinner frosting, stir in droplets of water to desired consistency.) With a spoon, spread frosting on the roll. Eat and enjoy! 	(iss (cont.)	e piece with cold dough, taking care to cover the nd not to exceed 1/2 inch in height. Chill in the freezer inutes in a dry cake pan (two cookies per pan). Let hamber for 10 minutes.	and enjoy! be by Mary Sue Milliken. Recipe from The EASY-BAKE Oven Gourmet by I Hoffman, Running Press, 2003. Used with permission.	Cut out cards and add to your recipe box!	CONNACCION Cinnamo Thank you for choosing this REAL MEA pack! Follow all instructions carefully to you have fun and get the best results! Parents Please Note:	L Oven i o ensure
		read Kiss (ach chocolate piece wi ate entirely and not to e tes. or 12 to 14 minutes in a the cooling chamber for			pack! Follow all instructions carefully to you have fun and get the best results!	o ensure ore use.
		Shortb		Eat an Recipe I David H		Cinnabon World Famous Cinnamon Rolls & logo ® is used under license by Hasbro, Inc. © 2004 Hasbro. All Rights Reserved. ® denotes Reg. U.S. Pat. & TM Office.	For use in your I P/N 639

AGES 8+

65566/65715 Asst.

Want to be famous?

Visit www.easybake.com to enter the EASY-BAKE "Chef of the Year" contest!

Rolls

Oven refill ensure that

Register Register - Experine Explains fair and a series fairs - T Experine Explains fairs fairs fairs - T Experine Explain fairs (Explain Explain fairs - Explain Explain Explain Explain fairs - Explain fair Devices Explain Explain Fairs - The Explain - Explain Explain Explain Fairs - The Explain - Explain Explain Explain Explain - Explain - Explain Explain Explain Expression Explains Explains a Englishe Englishe Englishe i / Englishe Englishe Englishe i LEBYLEID ERTE Carpenia Carpenia Carpetin Layeran Carpenia Carpenia Carpenia Expetita Experia Experia Carpenia Carpenia Experia Aprenia Experia Expetita Experia Carpetin Experia Freita Experia Expetita Experia Arelian Experia Freita Experia Experia Experia Arelian Experia . Esplein Esplein Esplein Fr ES DEPR - Explain Replete Replete Reput ENVER Explain Explain Explain Explain Explain 1 E.E.A Laydein Raydein Raydein Raydein Azardatha (Exardistin Esy finin English English English Effetis Bary a ia Espleia Espleia Espleia Isp^{leia} Espleia ⁽ Espleia Espleia Espleia Espl Esperin Esperin Esperin F

For use with REAL MEAL Oven or in your kitchen oven.

P/N 6397680000

This set includes:

- 2 cinnamon roll mixes
- 1 creamy frosting mix
- 1 cinnamon topping packet

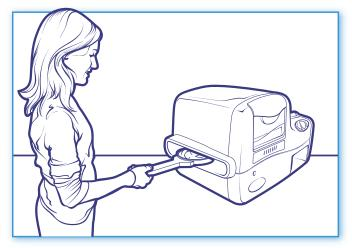
You will also need:

- mixing bowls
- teaspoon
- nonstick cooking spray
- rolling pin
- flour



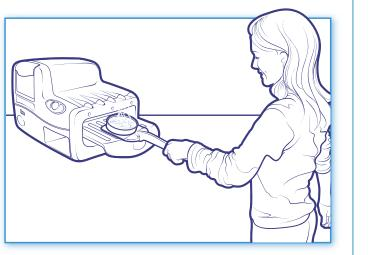
Questions? Call: 1-800-327-8264

Oven Basics



Before making any of these recipes...

- 1. Wash all utensils, pans and your hands.
- 2. Preheat REAL MEAL Oven. Press "SET" button 15 times for a preheat time of 15 minutes, then press "START." Be sure to preheat oven the full 15 minutes to ensure that oven is ready for cooking.
- 3. Be sure cooling rack is fully inserted into oven.
- 4. Be sure that both interior doors are shut and use pan pusher to insert pan into oven.



After making any of these recipes...

When cooking time is complete, you will hear 4 short beeps and 1 long beep. After you hear the long beep:

- 1. Use handle end of pan pusher to push cooking pan all the way through to cooling chamber.
- 2. Allow pan to cool in cooling chamber for 10 minutes. Pull out cooling rack, then use spatula to remove pan from rack.

minute

G make

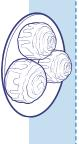
- fo

- 0 õ

.... D ēs

O Inu 0

9



- Into ω õ
- flat S Ð õ 0 kle dough
- long