© 2003 Hasbro. All Rights Reserved.
® denotes Reg. U.S. Pat. & TM Office.
70670 Asst. P/N 6291850000

Questions? Call 1-800-327-8264

AGES 6+
70670 Asst.

INSTRUCTION MANUAL

Thank you for purchasing the PUP POURRI Kissing Puppy toy!

Requires 3 x 1.5V "AAA"/LR03 alkaline batteries (not included). Phillips/cross head screwdriver (not included) needed to insert batteries.

PUP POURRI puppies are a cute and creative way to bring aromas into your life! Choose from a variety of sweet smelling scented and styled PUP POURRI puppies! These soft and lovable plush puppies each smell like a different delicious scent.

"Kiss" your puppy's nose firmly, and watch as he sticks his tongue out and his head moves up and down to give you a scented "kiss"! Listen to him bark and make lots of cute puppy sounds! Place these puppies on your pillow or anywhere in your bedroom and make everything smell scrumptious!

Be sure to take good care of your PUP POURRI Kissing Puppy by following the instructions in this booklet!

To begin playing with your PUP POURRI Kissing Puppy, you must first install batteries.

TO INSERT BATTERIES

Pull back the plush flap, and using a Phillips/cross head screwdriver, loosen screw in battery compartment cover (screw stays attached to cover) on the bottom. Insert 3 X 1.5V "AAA"/LR03 alkaline batteries. Replace cover and tighten screw.

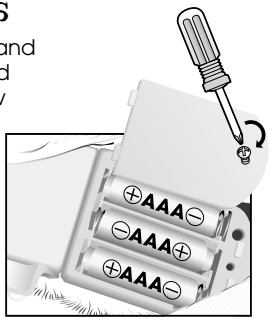

⚠ CAUTION:

1. As with all small batteries, the batteries used with this toy should be kept away from small children who still put things in their mouths. If they are swallowed, promptly see a doctor and, in the U.S., have the doctor phone (202) 625-3333 collect, or, in Canada, have the doctor call your provincial Poison Control Centre.
2. Make sure the batteries are inserted correctly and always follow the toy and battery manufacturers' instructions;
3. Do not mix old batteries and new batteries or alkaline, standard (carbon zinc) or rechargeable (nickel-cadmium) batteries.

IMPORTANT: BATTERY INFORMATION

Please retain this information for future reference. Batteries should be replaced by an adult.

⚠ CAUTION:

1. Always follow the instructions carefully. Use only batteries specified and be sure to insert item correctly by matching the + and – polarity markings.
2. Do not mix old batteries and new batteries or standard (carbon-zinc) with alkaline batteries.
3. Remove exhausted or dead batteries from the product.
4. Remove batteries if product is not to be played with for a long time.
5. Do not short circuit the supply terminals.
6. Should this product cause, or be affected by, local electrical interference, move it away from other electrical equipment. Reset (switching off and back on again or removing and re-inserting batteries) if necessary.
7. RECHARGEABLE BATTERIES: Do not mix these with any other types of battery. Always remove from the product before recharging. Recharge batteries under adult supervision. DO NOT RECHARGE OTHER TYPES OF BATTERIES.
8. As with all small items, these batteries should be kept away from children. If swallowed, seek medical attention immediately.

GETTING STARTED

Your PUP POURRI Kissing Puppy consists of the following parts:

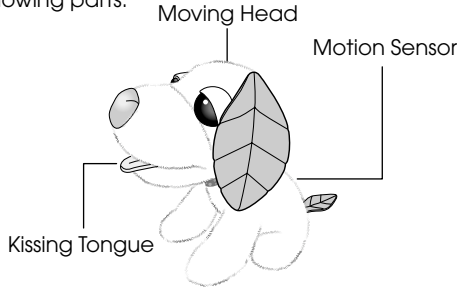

TO PLAY

Kiss your Puppy on the nose and watch as he kisses you back!

Listen to your Puppy make playful, realistic Puppy sounds and watch him move his head up and down!



Your Puppy will make everything smell wonderful when he kisses you! Sniff him for a scrumptious scent!

CLEANING INSTRUCTIONS

To clean your puppy's fur, gently brush him with a cloth or soft brush to loosen any dirt. Then use a slightly damp cloth to remove stains.

- DO NOT PUT IN THE WASHING MACHINE
- DO NOT SUBMERGE IN WATER
- DO NOT GET WET EXCEPT A DAMP CLOTH ON THE FUR
- TO PREVENT STAINING THE FUR, WIPE DIRT OFF IMMEDIATELY
- IF THE PUPPY GETS WET, REMOVE THE BATTERIES AND DRY THE FUR
- ONCE COMPLETELY DRY, REPLACE THE BATTERIES
- DO NOT USE DETERGENT OR STAIN REMOVERS ON THE FUR

High temperature will destroy the unit. Do not leave unit in direct sunlight.

Clean only with a piece of soft dry cloth.

- Prevent spills of food and beverage on the unit.
- Do not throw or kick the product, and do not push sharp objects through the speaker openings.

FCC STATEMENT

This equipment has been tested and found to comply with the limits for a Class B digital device, pursuant to Part 15 of the FCC Rules. These limits are designed to provide reasonable protection against harmful interference in a residential installation. This equipment generates, uses and can radiate radio frequency energy, and, if not installed and used in accordance with the instructions, may cause harmful interference to radio communications. However, there is no guarantee that interference will not occur in a particular installation. If this equipment does cause harmful interference to radio or television reception, which can be determined by turning the equipment off and on, the user is encouraged to try to correct the interference by one or more of the following measures:

- Reorient or relocate the receiving antenna.
- Increase the separation between the equipment and the receiver.
- Consult the dealer or an experienced radio/TV technician for help.