

TCIL.

INSTRUCTION

1. IN THE BEGINNING...

The fate of the Republic is in question. Disciples of the Dark Side are seizing control of the Trade Federation and the sovereignty of the free planets is now in doubt. Tired of negotiating trade agreements, the Irade Federation is now using force to pursue its policies.

For the peaceful inhabitants of the planet Naboo, there is little hope of resistance. The Trade Federation has formed a powerful blockade around the planet. Ships to and from the planet are being stopped. A heavy occupational force is preparing to land on the planet's surface in an effort to "compel" the Queen to except the Trade Federation's terms. If help from the outside cannot be found, the people of Naboo are doomed.

As a Naboo starfighter pilot, you represent the planet's only hope for rescue. If the Queen can escape beyond the blockade and present her appeals to the council on Coruscant, the Trade Federation's aggression may yet be stopped. It is up to you and your squadron to blast a hole in the blockade and win the Queen's freedom!


2. YOUR MISSION

The Queen must escape through the Trade Federation blockade and win support from the Council on Coruscant. To do this she will need your help and the help of the Naboo starfleet. There is a large force of Trade Federation battleships and droid fighters orbiting the planet, preventing any ship from leaving. You must lead a squadron into space and clear a path for the Queen's escape.

Your Naboo starfighter is armed with both twin laser cannons and proton torpedoes. Move your target cursor around the screen and center it on enemy targets. Fire your weapons when the cursor is over an enemy target to score a hit! Use your torpedoes on larger ships that take more hits to destroy.

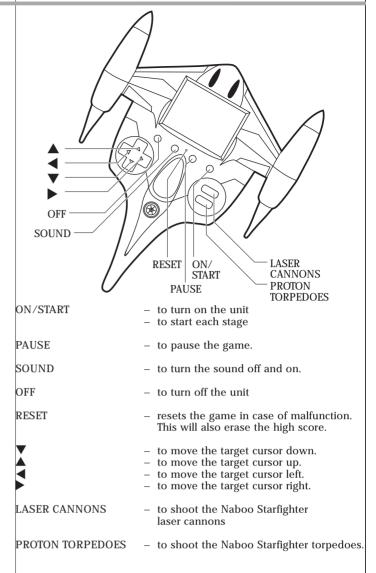
Be careful not to shoot the Queen's ship or other members of your squadron. They will be flying in and out of your view so make sure you identify each ship before attacking. If the Queen's royal starship is destroyed the game is over.

Your shields can take 6 hits from enemy fire before your starfighter is destroyed. Shield energy will be restored after each stage but if you take 6 hits in one stage, your mission is over. Check your shield meter at the top of the screen to see how much energy your shield has left.



After each stage is complete, press the ON\START button to begin the next stage. If you can complete all 4 stages, the way will be clear for the Queen's escape and you will have won the game.

3. NABOO STARFIGHTER CONTROLS



4. GAME STAGES

Stage 1



Droid fighters are patrolling the space above the planet Naboo. Any attempt at breaching the blockade will be met with immediate droid fighter resistance. Though the patrols are light enough for your squadron to handle, reinforcements will not be far behind. Your first mission is to scramble your squadron and make sure the Queen's ship has a safe zone for launching. Droid fighter patrols in the area must be knocked out and the first line of the blockade must be breached.

Stage 2



Once the patrols are destroyed you must lead your squadron deeper into the blockade and face the second line of the occupational forces. Irade Federation battleships in the area of the breach must be destroyed so the Queen's royal starship can safely navigate to open space. Droid fighter reinforcements will be arriving and you will need to protect other members of your squadron. Destroy the battleships and prepare for the Queen's escape! Stage 3



The Queen's ship is now flying for the breach! Droid fighters continue to swarm in and other battleships are converging on the scene. Trade Federation landing ships on the outer ring of the blockade are moving to block the breach. With the royal starship now committed, you and your squadron must keep the Queen safe while destroying this last line of the blockade. Clear out the landing ships and keep the other attackers at bay while the Queen prepares to engage the hyperdrive.


Stage 4



With the royal starship preparing to jump to light speed, the Federation is desperate to stop the Queen from escaping. Your squadron has proven to be more than a match for the Trade Federation host and reinforcements will not arrive quickly enough to stop your lightning strike. Enter the Sith.

Darth Maul, in command of the Sith Interceptor, is the Trade Federation's last chance to stop the Queen. If you can destroy his ship, the Queen will escape. If not, he will overtake the defenseless royal starship and end all hope for the people of Naboo!

5. POINTS



- **RECHARGEABLE BATTERIES**
- BATTERY INSTALLATION SHOULD BE DONE BY AN ADULT.
- NON-RECHARGEABLE BATTERIES ARE NOT TO BE RECHARGED.
- RECHARGEABLE BATTERIES ARE TO BE REMOVED FROM THE TOY BEFORE BEING CHARGED (IF REMOVABLE). RECHARGEABLE BATTERIES ARE ONLY TO BE
- CHARGED UNDER ADULT SUPERVISION (IF REMOVABLE). - ONLY BATTERIES OF THE SAME OR EQUIVALENT TYPE AS
- RECOMMENDED ARE TO BE USED.
- BATTERIES ARE TO BE INSERTED WITH THE CORRECT POLARITY. - EXHAUSTED BATTERIES ARE TO BE REMOVED FROM THE TOY
- THE SUPPLY TERMINALS ARE NOT TO BE SHORT-CIRCUITED.

RESET BUTTON: After battery insertion, the RESET switch may be pushed only if the game doesn't work properly. (Use a ball-point pen.) The display should appear as shown in the diagram at the right.



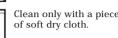
7. CAUTION/DEFECT OR DAMAGE



High temperature will destroy the unit. Do not leave unit in direct sunlight. Do not press the liquid crystal display and avoid

heavy shock or the display may fail.

Do not use a pencil or pin to press the RESET switch. Use a ball-point pen.



Replace battery at the first sign of erratic operation. If a part of your ELECTRONIC HANDHELD NABOO ESCAPE GAME is damaged

or something has been left out, DO NOT RETURN THE GAME TO THE STORE. The store doesn't have replacement parts. Instead, write to us at: Tiger Electronics, Ltd. Repair Center

- 980 Woodlands Parkway
- Vernon Hills, Illinois 60061, U.S.A.

Please include a note with your return explaining the problem along with a sales slip, date, place of purchase and price paid. We will do our best to expedite your return promptly.

8. 90-DAY LIMITED WARRANTY

Tiger Electronics, Ltd. (Tiger) warrants to the original consumer purchaser of this product that the product will be free from defects in materials or workmanship for 90 days from the date of original purchase. This warranty does not cover damages resulting from accident, negligence, improper service or use or other causes not arising out of defects in materials or workmanship

During this 90-day warranty period, the product will either be repaired or replaced (at Tiger's option) without charge to the purchaser, when returned with proof of the date of purchase to either the dealer or to Tiger.

Product returned to Tiger without proof of the date of purchase or after the 90-day warranty period has expired, but prior to one year from the original date of purchase, will be repaired or replaced (at Tiger's option) for a service fee of U.S.\$6.00. Payments must be by check or money order payable to Tiger Electronics, Ltd.

The foregoing states the purchaser's sole and exclusive remedy for any breach of warranty with respect to the product.

All product returned must be shipped prepaid and insured for loss or damage to:

Tiger Electronics, Ltd. Repair Dept. 980 Woodlands Parkway Vernon Hills, Illinois 6006l, U.S.A.

The product should be carefully packed in the original box or other packing materials sufficient to avoid damage during shipment. Include a complete written description of the defect, a check if product is beyond the 90-day warranty period, and your printed name, address and telephone number.

THIS WARRANTY IS IN LIEU OF ALL OTHER WARRANTIES AND NO OTHER REPRESENTATIONS OR CLAIMS OF ANY NATURE SHALL BE BINDING ON OR OBLIGATE TIGER IN ANY WAY. ANY IMPLIED WARRANTIES APPLICABLE TO THIS PRODUCT, INCLUDING WARRANTIES OF MERCHANTABILITY AND FITNESS FOR A PARTICULAR PURPOSE, ARE LIMITED TO THE NINETY (90) DAY PERIOD DESCRIBED ABOVE. IN NO EVENT WILL TIGER BE LIABLE FOR ANY SPECIAL, INCIDENTAL, OR CONSEQUENTIAL DAMAGES RESULTING FROM POSSESSION, USE, OR MALFUNCTION OF THIS TIGER PRODUCT.

Some states do not allow limitations as to how long an implied warranty lasts and/or exclusions or limitations of incidental or consequential damages so the above limitations and/or exclusions of liability may not apply to you. This warranty gives you specific rights, and you may also have other rights which vary from state to state.

For more information about Tiger Electronics, our products and special promotions, please visit our Web Site at: www.tigertoys.com

[©] Lucasfilm Ltd. & TM. All rights reserved. sed under authorization



ELECTRONICS, LTD. ®, TM, & © 1999 Tiger Electronics, Ltd. All rights reserved. 980 Woodlands Parkway, Vernon Hills, Illinois 60061, U.S.A.

®, TM, & © 1999 Tiger Electronics UK Ltd. All rights reserved. Belvedere House, Victoria Avenue, Harrogate, North Yorkshire HG1 1EL, England. www.tigertoys.com

