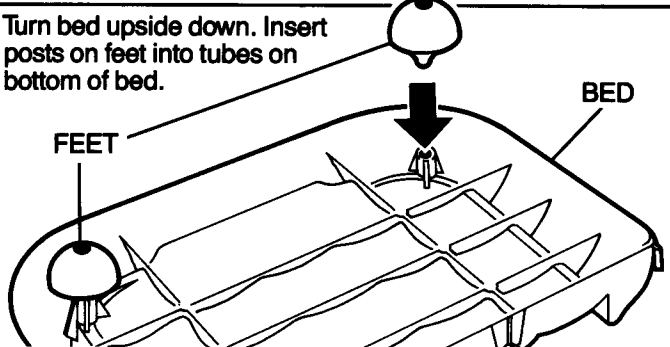


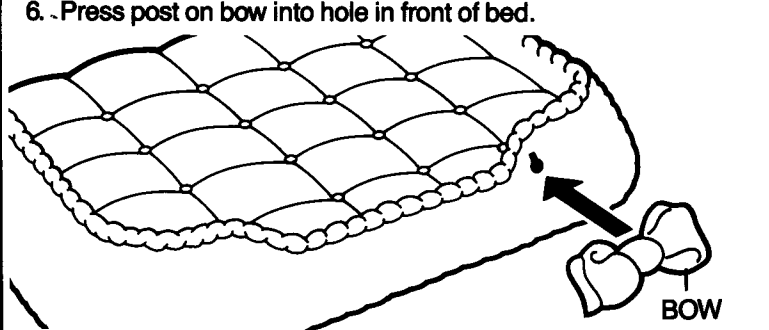
Remove all pieces from plastic frames. If you have difficulty, have an adult use safety scissors. Remove all pieces from plastic bags and discard bags IMMEDIATELY.

1. Turn bed upside down. Insert posts on feet into tubes on bottom of bed.



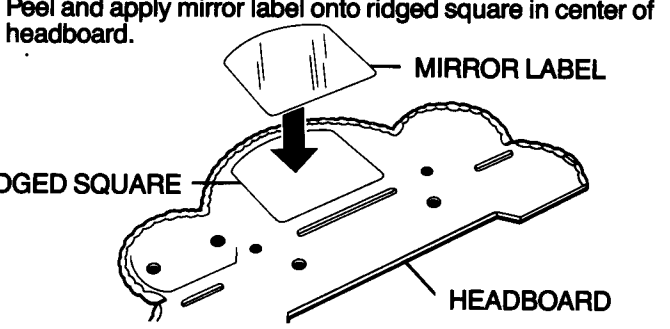
Labels: FEET, BED

6. Press post on bow into hole in front of bed.



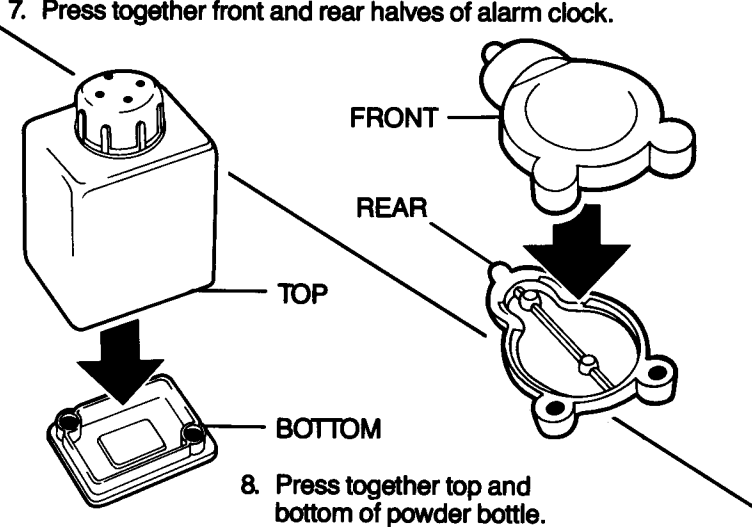
Label: BOW

2. Peel and apply mirror label onto ridged square in center of headboard.



Labels: MIRROR LABEL, RIDGED SQUARE, HEADBOARD

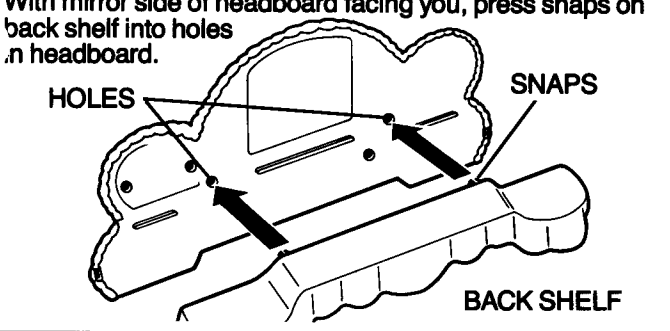
7. Press together front and rear halves of alarm clock.



Labels: FRONT, REAR, TOP, BOTTOM

8. Press together top and bottom of powder bottle.

3. With mirror side of headboard facing you, press snaps on back shelf into holes in headboard.



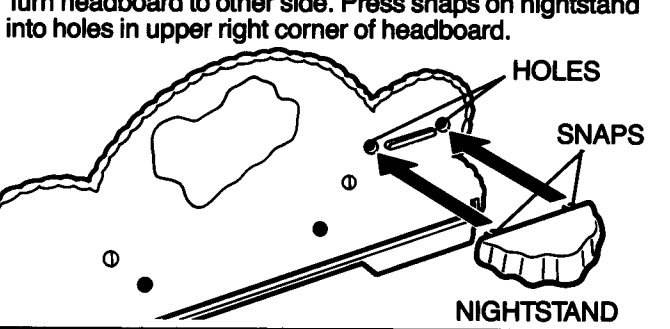
Labels: HOLES, SNAPS, BACK SHELF

9. Slip gold ribbon through hole in dog tag. Place the dog tag around Baby Maltese's neck and tie the ribbon's ends together.




Labels: GOLD RIBBON, DOG TAG

4. Turn headboard to other side. Press snaps on nightstand into holes in upper right corner of headboard.



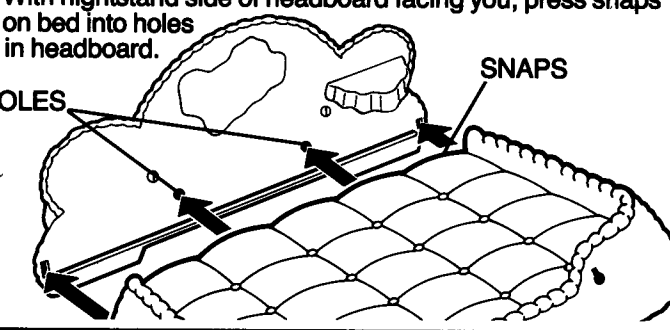
Labels: HOLES, SNAPS, NIGHTSTAND

10. Peel and apply labels as shown.



Labels: PUPPY POWDER, Sweetie Dreams

5. With nightstand side of headboard facing you, press snaps on bed into holes in headboard.



Labels: HOLES, SNAPS