
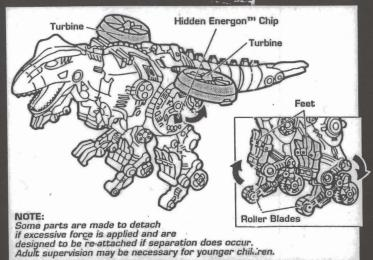
#### INSTRUCTIONS AGES 5 & UP



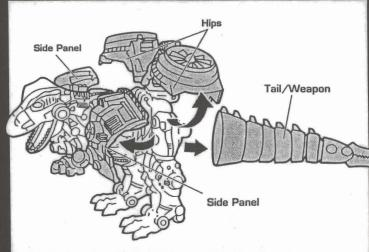
### TRANSPORTATION MODE

Raise turbines. Rub hidden Energon™ Chip to reveal true allegiance. Flip feet up and lower blades. Close turbines and roller blades before changing animal into robot.



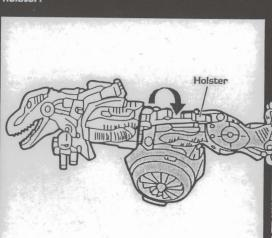
## STEP 1

Remove animal tail/weapon and set aside. Raise animal hips and open side panels.



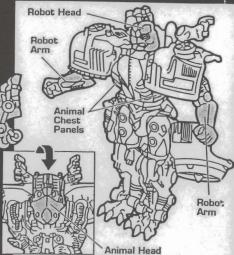
### STEP 2

Extend animal legs back and rotate lower half of robot completely around. Position holster.



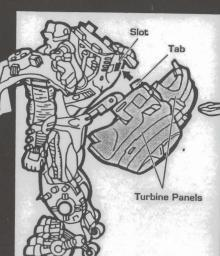
#### STEP 3

Stand robot up then pivot animal chest panels and robot arms out into position as shown. Rotate animal head down and into robots back.



## STEP 4

Tilt turbines back then raise them inserting tab into slot in back of animals head.

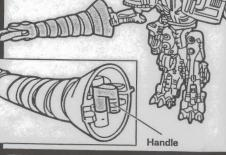


# STEP 5

Rotate handle in tail weapon out and place in robot hand as shown. Manually open and close claw.

#### NOTE:

Reverse the order of instructions to convert robot back into animal mode



**Kenner**.

Manfactured under license Takara Co., Ltd. All Rights Reserved.

Printed in China

544429.00