



STEP 1 Stand bear up and his mouth will open.

NOTE:
Excessive force is not necessary.
Adult supervision may be necessary for younger children.




STEP 2

Pull lever on left arm, to expose super arm with spring forward action.



STEP 3

Press firing button on right arm, claw arm shoots off and transforms into bat.



TEP 4

າ transform bat back into claw arm. B. Rotate paw up. C. Fold wing tips under. າໄປ wings down.








STEP 5

Slide claw arm back onto firing pin.




STEP 6

Pull out robot legs, flip out feet.



Raise bear claws on knees. Rotate bear arms up at shoulder pins and to the front, now they becomes shoulder mounted weapons as shown.




STEP 11



STEP 8

Separate chest panels to form robot arms. Flip fists out.



STEP 12

Revolve robot head exposes 2 different faces.



STEP 9

Lower abdominal panel and back panel.



STEP 13

Bat missile and super claw also work in robot mode as shoulder weapons.



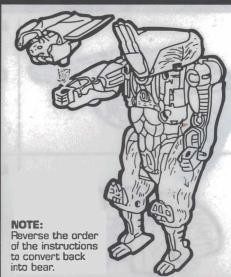
P 10

Rotate bear head to reveal robot head.



STEP 14

You can also place bat in robot hands as shown.



Kenner

Pawtucket, Rhode Island 02862 Manufactured under license from Takara Co., Ltd. All Rights Reserved.

Made in Thailand.

d. 53001100