

# STEP 2

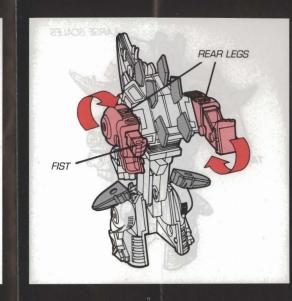
Pull out front legs and twist them into indentations on sides of dinosaur. Separate halves of dinosaur head apart.

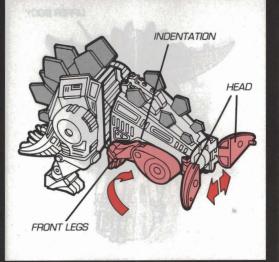
## STEP 3

Pull sides out slightly. Swing sides up and around to form robot's feet.

# STEP 4

Pull rear legs out slightly and swing them half way around. Bend rear legs at knees to reveal robot's fists.







# STEP 5

Split dinosaur tail. From the front, grasp large scales and lift up and back.

#### STEP 6

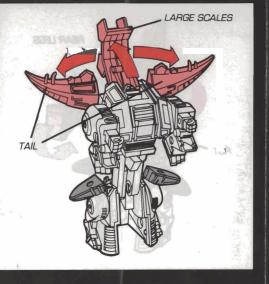
Pull up robot's head. Hint: Push up robot's head from behind. Lock into place. Swing scales down behind robot's head.

## STEP 7

Hold lower body. Twist upper body half way around to face rear.



Pull legs outward at hips to stand robot. Push upper body down onto hips







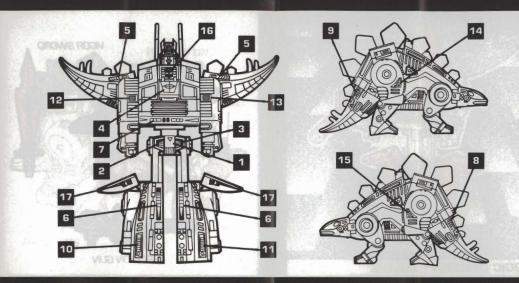
HIPS



#### FINISH

When converting robot back to dinosaur, reverse the order of the instructions.

Peel and apply labels as shown.



©1992 Hasbro, Inc., Pawtucket, RI 02862 U.S.A. All Rights Reserved. MADE IN CHINA. 80018/80015 P/N 43535900

